



Thermal Aluminium Windows

Features

The Alitherm series of windows offer a range of high quality glazing solutions for side hung, top hung open out and parallel opening casements, suitable for both the residential and commercial markets.

This versatile range of profiles can provide many solutions such as traditional casement windows inspired by the elegance and styling of timber products, or automatic parallel opening commercial windows designed to provide a balanced airflow in multi-storey commercial buildings.

All Alitherm profiles utilise Smart's innovative polyamide thermal break technology which creates a barrier between the cold air outside and the warm air inside. This technology significantly reduces thermal transmittance and enhances the overall U Value of a product.

Alitherm products are available in a choice of standard or non-standard colours, including metallic, dual colour and Smart's unique Sensations range of textured finishes.

The series features the new Alitherm 300, Alitherm 600, Alitherm 700 and Alitherm 800 windows, designed to meet the exacting requirements of Document L 2010.

alitherm

WEF

Value

6W/m²K

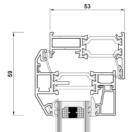
600p;

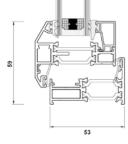
Water

2400pa

1200pa









Finish

All general light use applications

System Features

- The system features an extended Polyamide thermal break which improves the overall U Value of the profile, allowing Alitherm 300 to achieve a Window Energy 'A' Rating when used in conjunction with the correct double or triple glazed unit
- The system is suitable for both internally or externally beaded, side or top hung open out windows
- Profiles have the option of either ovolo, chamfered or square edges
- Frame options for both standard and slim-line stays
- Option of either multi-point or cockspur locking handles

| Finish | Single or dual colour, marine quality polyester powder |
|--------|--|
| | coat as standard ** |
| | |


| Window Energy Rating | A | |
|----------------------|---|----|
| U Value | 1.6W/m ² K using correct sealed unit | |
| Air | Class 4, 600pa | |
| Wind | Class E, 1200pa | |
| Water | Class E, 2400pa | |
| Doc L 2010 | Yes | |
| Frame Depth | 53mm | U |
| Glass | 24mm, 28mm or 32mm double or triple gazed units | 1. |
| SH Max o/a width | 700mm | Ý |
| SH Max o/a height | 1400mm | Do |
| TH Max o/a width | 1400mm | Ē |
| TH Max o/a height | 1200mm | = |
| | | |


(For sizes outside of these parameters, contact Smarts Technical).

Drawings not to scale.

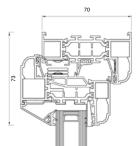
**Marine guarantee subject to application

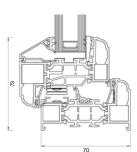












Applications


All general light use applications

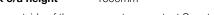
System Features

- An enhanced system designed to comply with the revisions to the Building Regulations Document L 2010
- System can achieve Window Energy 'B' Rating
- Profiles feature an extended polyamide thermal break to enhance thermal performance
- E Fabrication is by method of crimped or mechanical corners
- Ovolo, chamfered or square profiles

| Finish | Single or dual colour, marine quality polyester powder coat as standard ** |
|----------------------|---|
| Window Energy Rating | В |
| U Value | 1.6W/m ² K using correct sealed unit |
| Air | Class 4, 600pa |
| Wind | Class E, 750pa |
| Water | Class 5, 2000pa |
| Doc L 2010 | Yes |
| Frame Depth | 59mm |
| Glass | 28mm double or triple glazed units |
| SH Max o/a width | 700mm |
| SH Max o/a height | 1400mm |
| TH Max o/a width | 1400mm |
| TH Max o/a height | 1500mm |
| | |

(For sizes outside of these parameters, contact Smarts Technical).





(For sizes outside of these parameters, contact Smarts Technical).

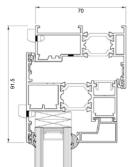


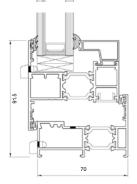
alitherm



Pendind







Applications

Commercial applications, suitable for multi-storey

System Features

- Alitherm Parallel is an innovative solution for enhanced natural ventilation. The system allows for a balanced, effective airflow whilst maintaining security and safety.
- Alitherm Parallel is ideal for insertion into curtain wall facades in both low and high rise commercial buildings.
- The system is suitable for use as either replacement windows in existing buildings, or for installation into new builds.
- Alitherm Parallel incorporates internally beaded vents suitable for either cockspur or shoot-bolt locking.
- The system is also suitable for use with chain-operators, operated either individually or as part of an integrated automated solution for building climate control.

| Finish | Single or dual colour, marine quality polyester powder coat as standard ** |
|----------------------|--|
| Window Energy Rating | A |
| U Value | 1.6W/m ² K using correct sealed unit |
| Air | 600pa |
| Wind | 600pa |

| wind | боора |
|--------------------|------------------------------------|
| Water | 2400pa |
| Doc L 2010 | Yes |
| Frame Depth | 70mm |
| Glass | 28mm double or triple glazed units |
| PL Max oa width* | 2000mm |
| PL Max o/a height* | 3000mm |
| SH Max o/a width* | 838mm |
| SH Max o/a height* | 1500mm |
| TH Max o/a width* | 1790mm |
| TH Max o/a height* | 2000mm |



alitherm



*Parallel windows over 1500mm wide or weighing over 100kg should be motorised operation only



Parallel

Side Hung

Drawings not to scale









**Marine guarantee subject to application.